

# EFFECT OF PHYSICAL THERAPY WITH AND WITHOUT DALFAMPRIDINE ON GAIT IN PEOPLE WITH MULTIPLE SCLEROSIS



Whitney Huryta<sup>1</sup>, Jessica Reynolds<sup>1</sup>, Silva Markovic-Plese<sup>2</sup>, Prue Plummer<sup>1</sup>

<sup>1</sup>Division of Physical Therapy, University of North Carolina, Chapel Hill, NC; <sup>2</sup>Department of Microbiology and Immunology, University of North Carolina, Chapel Hill, NC

## RATIONALE

- Dalfampridine (DER) is a drug that improves gait speed in some people with MS<sup>1</sup>
- Physical Therapy (PT) gait training also improves walking in this population<sup>2,3</sup>
- No studies have compared the interventions or examined the combined effects

## **OBJECTIVE**

To compare the effect of physical therapy with and without dalfampridine on gait speed and perceived walking ability in people with MS

## **METHODS**

## **Participants**

- 6 people with MS with self-reported walking difficulty
- 3 patients were about to start taking DER, 3 were not taking DER
- All had a relapsing form of MS at the time of participation

#### PT Intervention:

- One-on-one multicomponent exercise and gait training with a physical therapist, 2x/week for 6 weeks, 40 mins per session
- Functional strengthening, balance, gait (treadmill and overground), and dual task training

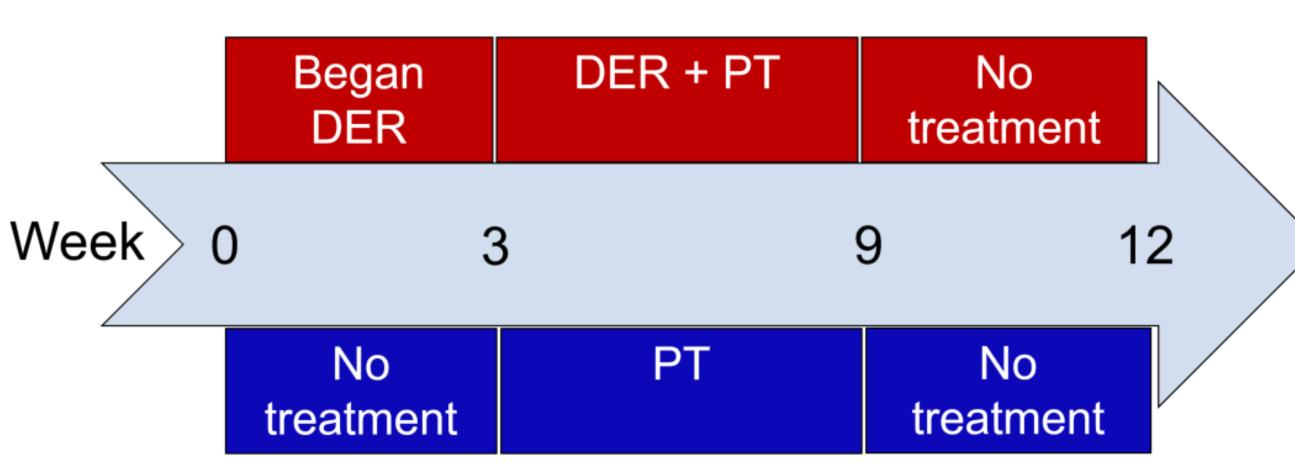
#### **DER Intervention:**

10 mg twice per day, as prescribed

#### **Outcome Measures:**

- 1. Timed 25 Foot Walk Test (T25FW): fastest safe speed
- 2. Single task gait speed: self-selected speed
- 3. Dual task gait speed: self-selected speed while performing clock task
- 4. MSWS-12: self-perceived walking ability

**Figure 1:** Flow of study interventions and outcome time points



## **OUTCOMES**

Figure 2: T25FW

Figure 3: Single-task gait speed

120
(9) year 100
(9

Figure 4: Dual-task gait speed

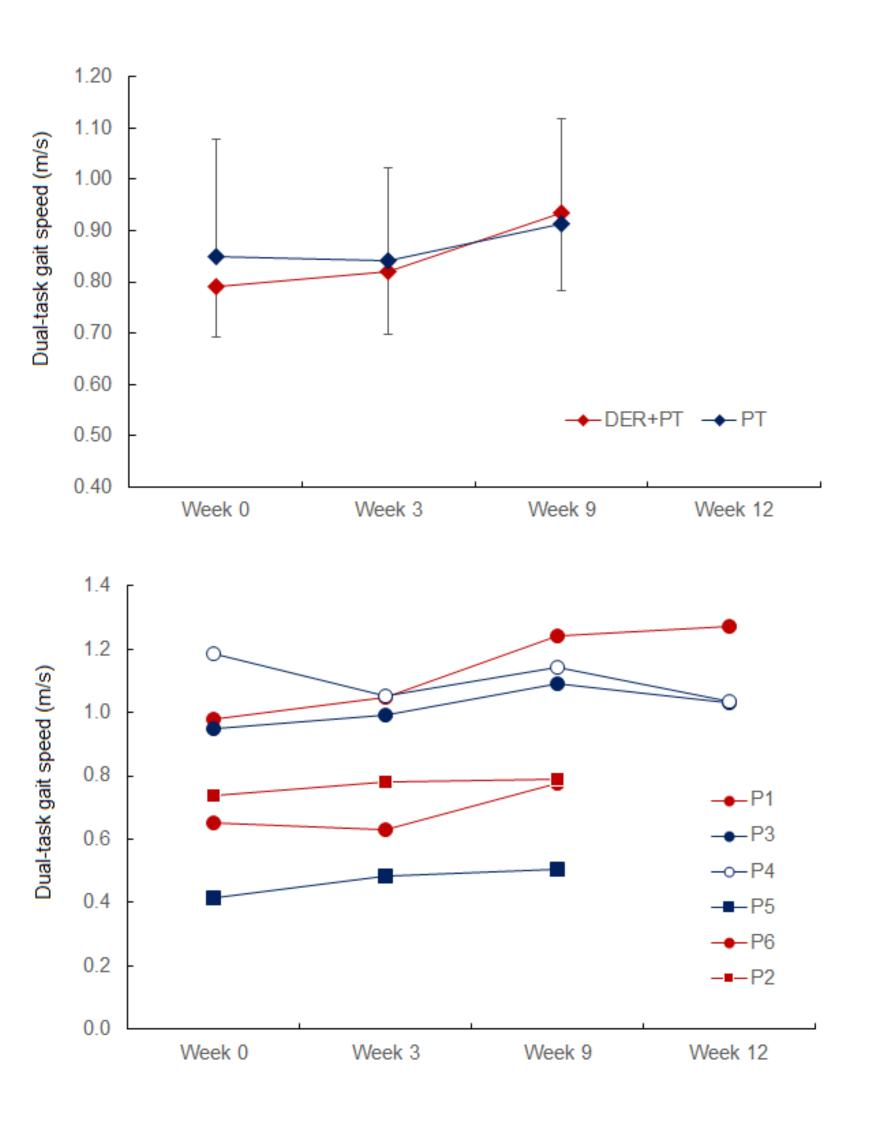
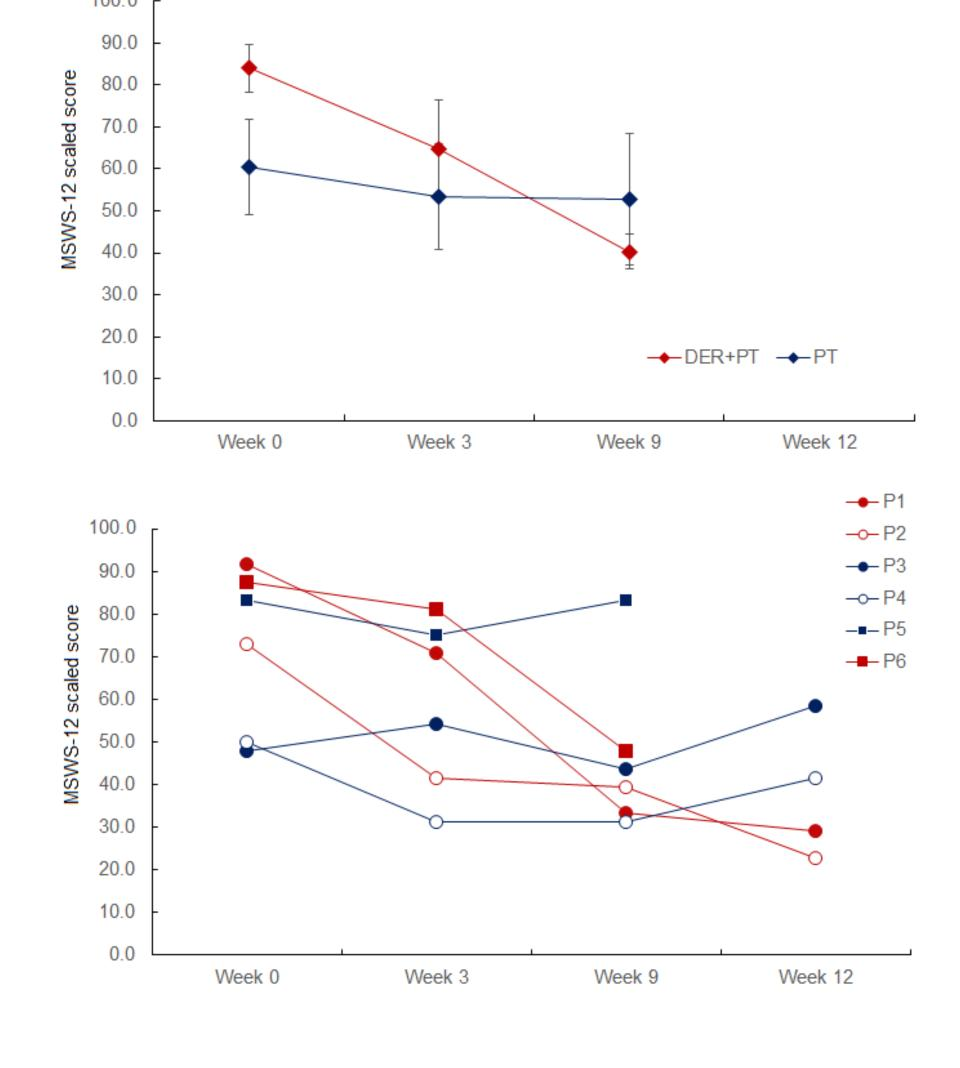


Figure 5: Self-perceived walking ability



Figures 2-5 illustrate average group results (error bars are SE) and individual results for the gait outcomes at each time point. Data for the follow-up assessment were only available for 4 of the 6 participants, so the means are not shown for this time point.

## SUMMARY

## **Key Findings:**

- All DER participants were "non-responders" to DER based (<20% increase in fast gait speed)<sup>4</sup>
  - Mean T25FW improvement of 15.8% after 3 weeks of DER only
- At 9 weeks: DER+PT group improved by an additional 22.4%, for a total improvement of 34.7% which exceeds "responder" threshold criterion
- PT group improved their T25FW by 6% after PT

#### **Bottom line:**

- PT may enhance the effects of DER on gait speed as well as the perception of disease impact on walking, especially in people with MS who do not reach the responder threshold for a meaningful improvement on DER alone
- 2x/weekly physical therapy alone did not appear to substantially impact gait speed or participant perception of gait or disease impact after 6 weeks
- There was large variation between participants, so larger studies are needed to obtain more precise estimates of treatment effects







## REFERENCES

- 1. Goodman et al. *Int J MS Care* 2014;16:153-160
- 2. Plummer *Int J MS Care* 2016;18:105-115
- 3. Vaney et al. 2012. Neurorehabil Neural Repair 2012;26:212-221
- Goodman et al. *Neurology* 2008;71:1134-1141

# **ACKNOWLEDGEMENTS**

The authors thank Dr. Gozde Iyigun and Jasmine Martin for conducting the evaluations. We sincerely thank the staff at Steps For Recovery and at Campbell University DPT providing facilities. We are grateful to Amy Thomas, Corinne Bohling, Alexis Williams, and Ellese Nickles who provided PT interventions.

This research was supported by the National Multiple Sclerosis Society (PP-1503-03495, Plummer).



National Multiple Sclerosis Society